The Ignite[®] Family of Linear Electric Fireplaces

Experience Better Living.





Featuring **Óptiflame** technology.







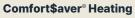
Energy Efficiency

Complete **Personalization**

Endless personalization of the flame speed, color and

and what all to

Multi-Fire[®] Flame Effect Patented Dimplex flame effect produces vivid, realistic flames that ignite the senses.



On-demand supplemental heating for up to 1,000 sq. ft. with the option to turn the heat off and enjoy flames vear-round.



Fully recesses into a 2×6 wall with or without trim for an edgeless design.

Smart Self-Diagnostics

Have peace of mind with the self-diagnosing module that makes fixing issues simple, backed by a 5-year warranty.



Total Control For ultimate control • • of your fireplace, use the Dimplex Flame Connect App. You can also use the included remote control or hidden control panel.



Key Benefits

Stunning flames, ember bed and lifelike driftwood work together to create an authentic fire experience.

Comfort & Aesthetic

Patented Comfort\$aver® technology reduces energy usage while keeping the room temperature stable and cozy.



ember bed to make this fireplace unique to you.





Featuring **Öptiflame** technology.

The most popular electric flame technology, developed by Dimplex to create a cozy and safe fire effect.



acrylic crystals, tumbled glass embers and driftwood

Mirrored glass backer to enhance flame effect

11-3/4 (29.7 cm) viewing height



Lifelike driftwood

Acrylic crystals





A Bold Statement



Key Benefits

Incredible depth, unparalleled flames and an increased viewing height create a focal piece in your space.



Air circulation

mode

Energy Efficiency Patented Comfort\$aver® technology reduces energy usage while keeping the room temperature stable and cozy.



Design Versatility Install the fireplace your way to fit your space. Frontfacing, right or left corner and bay, all in one box.



Multi-Fire® Flame Effect Patented Dimplex flame effect produces vivid, realistic flames that ignite the senses.



Comfort\$aver[®] Heating **On-demand supplemental**

heat off and enjoy flames

Customize fireplace with media accent color and top light

Adjustable brightness

Comfort\$aver® heating system

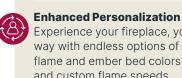
Multi-Fire® flame effect

Smart self-diagnostics

16-1/8 (40.9 cm)

viewing height

Hidden Touch controls



vear-round.

Experience your fireplace, your way with endless options of flame and ember bed colors and custom flame speeds.

Smart Self-Diagnostics

Have peace of mind with the self-diagnosing module that makes fixing issues simple, backed by a 5-year warranty.



-

Total Control

For ultimate control of your fireplace, use the Dimplex Flame Connect App. You can also use the included remote control or hidden control panel.



Small and large acrylic crystals with naturallooking driftwood

Mirrored glass backer to enhance flame effect



To get a dramatically oversized fireplace that makes a lasting impression, use the linking kit and combine multiple units in a series to achieve your desired length.







Key Benefits

Edgeless design, less frame,

more flame

Classic Charm Flickering flames and



Energy Efficiency

Enjoy perfect comfort with the exclusive Comfort\$aver[®] technology, reducing energy usage while keeping the room temperate stable.

Simple Comfort Instantly transform your space into a cozy retreat with simple controls and zero hassles.

controls

Hidden Touch

11-3/4 (29.7 cm)

viewing height

Multi-Fire® Flame Effect Patented Dimplex flame effect produces vivid, realistic flames that ignite the senses.

> **Comfort**\$aver[®] Heating **On-demand supplemental** heating for up to 1,000 sq. ft. with the option to turn the heat off and enjoy flames vear-round.

Seamless Installation Fully recess into a 2×6 wall with or without trim for an edgeless design.


Worry-Free Operation

With little to no maintenance and backed by a 5-year warranty, all you have to do is enjoy.



Easy Control

Use the included remote or hidden touch controls to easily operate your fireplace.



Featuring **Öptiflame** technology. The most popular electric flame technology, developed by Dimplex to create a cozy and safe fire effect.

Large and medium acrylic crystals

Mirrored glass backer to enhance flame effect



Driftwood and River Rock Ember Bed Kit



Ignite XL Trim Kit



any room.

Adjustable brightness

Comfort\$aver® heating system

Multi-Fire® flame effect

Experience Better Living.



Ignite Fireplace Comparison		John Mar and a south Last soll.		eldelic liber of ball		a ha a da alla ta da a ha
	Series	Ignite Bold		Ignite Evolve		Ignite XL®
	Size	50", 60", 74", 88", 100"		50", 60", 74", 100"		50", 60", 74", 100"
	Ember Bed	Lifelike Driftwood with Acrylic Crystals		Tumbled Glass, Lifelike Driftwood, Acrylic Crystals		Acrylic Crystals
	Ember Bed Themes Brightness	8 Themes Adjustable Brightness		8 Themes Adjustable Brightness		8 Themes Adjustable Brightness
	Flame Color Themes Brightness	7 Themes Adjustable Brightness		7 Themes Adjustable Brightness		1 Theme
	Top Light	•				
	Flame Technology	Optiflame ®		Optiflame®		Optiflame®
	Flame Effect	Multi-Fire®		Multi-Fire®		Multi-Fire [®]
	Flame Speed	5		5		
	Flame Only Mode	•		•		•
	Heater Only Mode	•		•		•
	Air Circulation	•		•		
	Heat Operation			Comfort\$aver® Heating		
	Heating Range	1000 s	q. ft.	1000 sq. ft.		1000 sq. ft.
	Heat Disable	Onboard controls or Hardware disconnect		Onboard controls or Hardware disconnect		Onboard controls or Hardware disconnect
	Built-in Thermostat	•		•		•
	Wiring Type	Direct (120V Plug Kit Sc		Direc Optional 120V P		Direct wire (Optional 120V Plug Kit Included)
	Volts		240	. 120	-	120 240
	Watts		2500	1500	2500	1500 2500
	BTU		8530		8530	5118 8530
Experience Better Living.				Hidden touch co		Hidden touch controls Remote
	Flame Connect App	•		•		
To view full series visit:	Self Diagnostics	•		•		
dimplex.com	Display	•		•		•
•	Timer	•		•		•
1-800-668-6663	Installation Options	Fully recessed-front, right/left corner and bay. Linking Kit - to connect multiple units		Fully recessed-2×6, Partially recessed-2×4 with trim-kit accessory		Fully recessed-2×6, Partially recessed-2×4 with trim-kit accessory
	Optional Accessories	Modular Linking Kit, Plug Kit		Trim Kit		Driftwood & River Rock Kit, Trim Kit
	Warranty	5-year parts and service		5-year parts and service		5-year parts and service
Scan for more information on dimensions, accessories, technical details.		(based on Bay install) XLF5017-XD 50-1/2 × 23-7/8 × 12-1/8 in 128.4 × 60.7 × 30.6 cm XLF6017-XD 63-1/8 × 23-7/8 × 12-1/8 in 160.3 × 60.7 × 30.6 cm XLF7417-XD 75-5/8 × 23-7/8 × 12-1/8 in 192.1 × 60.7 × 30.6 cm XLF8817-XD 88-1/4 × 23-7/8 × 12-1/8 in 224.2 × 60.7 × 30.6 cm XLF10017-XD 100-3/4 × 23-7/8 × 12-1/8 in 25.9 × 60.7 × 31.1 cm		(with Trim) EVO50 (500002573) 51-1/2 × 16-1/2 × 5-3/4 in 130.6 × 41.9 × 14.6 cm		(with Trim)
	Dimensions (WxHxD)					XLF50 51-1/2 × 16-1/2 × 5-3/4 in 130.6 × 41.9 × 14.6 cm
				EVO60 (500002574) 61-1/4 × 16-1/2 × 5-3/4 in 155.5 × 41.9 × 14.6 cm		XLF60 61-1/4 × 16-1/2 × 5-3/4 in 155.5 × 41.9 × 14.6 cm
				EV074 (500002608) 75-1/2 × 16-1/2 × 5-3/4 in 191.6 × 41.9 × 14.9 cm		XLF74 75-1/2 × 16-1/2 × 5-3/4 in 191.6 × 41.9 × 14.9 cm
				EVO100 (500002563) 101-1/2 × 16-1/2 × 5-3/4 in 257.6 × 41.9 × 14.6 cm		XLF100 101-1/2 × 16-1/2 × 5-3/4 in 257.6 × 41.9 × 14.6 cm

© Dimplex All rights reserved. Material contained in this publication may not be reproduced in whole or in part, without prior permission in writing of Dimplex. Dimplex is a Registered Trade Mark in North America. All Dimplex flame effects are protected by multiple worldwide patents. All the products shown in this sell sheet are protected by intellectual property rights owned by Dimplex or members of the Gen Dimplex Group on an international basis. The Glen Dimplex Group of Companies will actively protect these rights. Specifications, finishes and dimensions are subject to change. Limited warranty. LI-1070-R01-111423